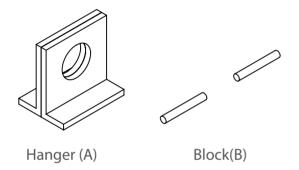


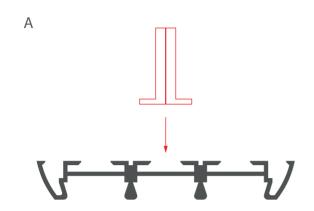
Parts needed to assemble and mount the UCHO-ZM hanger.



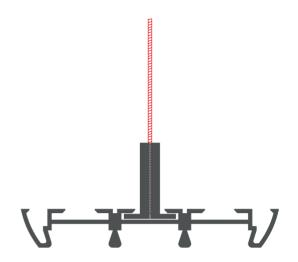
**NOTE!** A list of products corresponding with the selected accessories is available at www.klusdesign.eu/uk.



 ${f 1}$  . Insert the hangers (A) into the channel of the extrusion



**2.** Attach mounting cables to the hangers.



 $\bf 3.$  Insert the blocks (B) into the channel of the extrusion, where the hangers (A) are already attached.



