

Specification

Confirmed	Approved
	Confirmed

UL

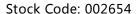
CE

RoHS

5050 SMD

60 LEDS LED Strip DC **24V**

1P **20** 3 Years





Model: RD0030AQ/ RD0030AP/ RD0060AQ/ RD0060AP

5000*10mm, 5050SMD LED, 30 LEDs/m, 12V DC, constant voltage, non-waterproof RGB flexible strip 5000*10mm, 5050SMD LED, 30 LEDs/m, 24V DC, constant voltage, non-waterproof RGB flexible strip 5000*10mm, 5050SMD LED, 60 LEDs/m, 12V DC, constant voltage, non-waterproof RGB flexible strip 5000*10mm, 5050SMD LED, 60 LEDs/m, 24V DC, constant voltage, non-waterproof RGB flexible strip

Figure:



Features:

- 5050 RGB LED guarantees high luminance;
- One BIN only, good color uniformity;
- Anti-oxidation by silver for bonding pad;
- Silver-Tin pad design, easy soldering;
- Whole new ID, simple and elegant;
- O CE, RoHS, UL, etc. compliant.

Applications:

 Suitable for hotel, shopping mall, home, cabinet, show frame, etc. as main lighting, indirect lighting, cove lighting, contour lighting, decorative lighting, etc

Warranty:

3 years or 13,000 hours, whichever comes first.

Optical and Electrical Parameters:

D/AI	LED	сст (к)	CDI	SD	Beam	Luminous Flux	Luminous Efficacy	Working voltage	Wor currer	king nt(mA)	Powe	r(w/m)
P/N	Color	WL (nm)	CRI	CM	Angle (°)	(lm/m)	(Im/W)	(VDC)	1m[39 .37in]	5m[19 6.8in]	1m[39 .37in]	5m[19 6.8in]
	Red	625-630				65	30		180	720	2.16	8.6
RD0030AQ	Green	510-530			≥115	180	85	12	180	720	2.16	8.6
	Blue	450-470			_	40	20		180	720	2.16	8.6
	Red	625-630				60	25		100	400	2.4	9.6
RD0030AP	Green	510-530			≥115	170	70	24	100	400	2.4	9.6
	Blue	450-470			-	35	15		100	400	2.4	9.6

Stock Code: 002654



	Red	625-630	 		130	30		360	1430	4.3	17.2
RD0060AQ	Green	510-530	 	≥115	385	85	12	360	1430	4.3	17.2
	Blue	450-470	 		85	20		360	1430	4.3	17.2
	Red	625-630	 		130	30		180	770	4.3	18.5
RD0060AP	Green	510-530	 	≥115	345	80	24	180	770	4.3	18.5
	Blue	450-470	 		85	20		180	770	4.3	18.5

Others:

P/N	IP	Operati	erating Temp		Storage Temp		andard ength		scading ngth	LED Qty	We	eight		
	Grade	(℃)	(T)	(°C) (F)	(m)	(inch)	(m)	(inch)	(pcs)	(g/m)	(lb/m)		
RD0030AQ	IP20	-25~	-13~	-25~	-13~	5	196.8	5	196.8	30	24	0.053		
112000071Q	11 20	+60	+140	+70	+158	O	3 190.0	, ,	100.0	00	2-7	0.000		
DD0000AD	IP20	-25~	-13~	-25~	-13~	5	196.8	5	196.8	30	24	0.053		
RD0030AP		+60	+140	+70	+158	5	190.0) 190.8	50		0.055		
RD0060AQ	IP20	-25~	-13~	-25~	-13~	5	400.0	F 106.9	5 196.8	5	196.8	60	26	0.057
NDOOOAQ	11 20	+60	+140	+70	+158	5	190.0	3	190.0	00	20	0.037		
RD0060AP	IP20	-25~	-13~	-25~	-13~	5	106.9	5	196.8	60	00	0.057		
NDUUUUAP	1120	+60	+140	+70	+158	J	5 196.8	5	190.0	60	26	0.057		

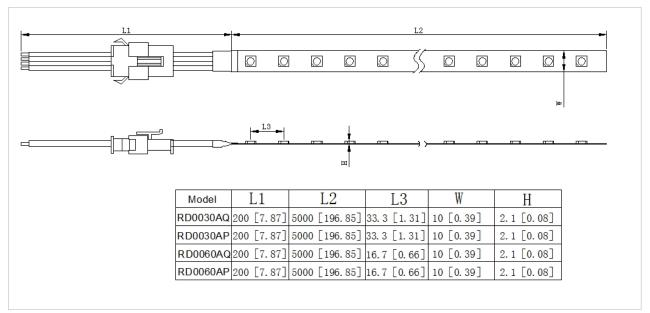
Notes:

- (1) Testing environment temperature: $25\pm2^{\circ}C[77\pm3.6^{\circ}F]$;
- (2) The actual data of each single product may differ from above typical data which are subject to change without prior notice;
- (3) The above "--" means the parameters are not required temporarily.

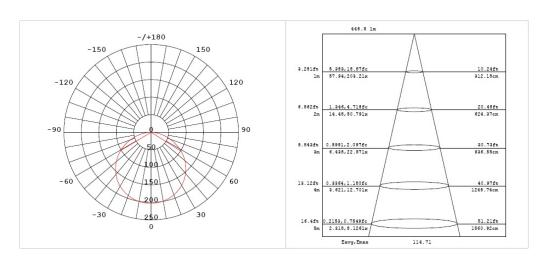
Profile Drawings:



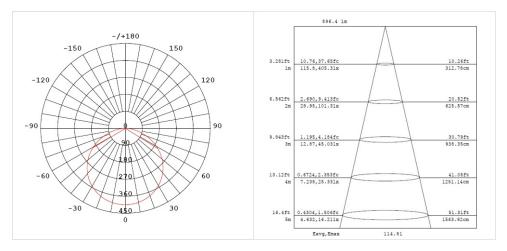




Light Distribution/Iso-illuminance Diagram:



RD0030AQ/RD0030AP



RD0060AQ/ RD0060AP

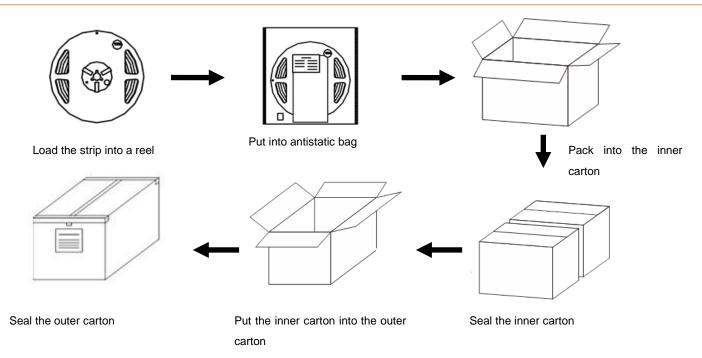


Packaging Information:

	0.	01	Total	Tatal				Outer ca	rton size		
P/N	Qty (m/reel)	Qty (m/corton)	Qty	rotai	weight	len	gth	wie	dth	hei	ght
	(m/reel)	(m/carton)	(m)	(Kg)	(lb)	(mm)	(inch)	(mm)	(inch)	(mm)	(inch)
RD0030AQ	5	75	150	4.8	10.6	398	15.66	256	10.07	238	9.37
RD0030AP	5	75	150	4.8	10.6	398	15.66	256	10.07	238	9.37
RD0060AQ	5	75	150	5.1	11.2	398	15.66	256	10.07	238	9.37
RD0060AP	5	75	150	5.1	11.2	398	15.66	256	10.07	238	9.37

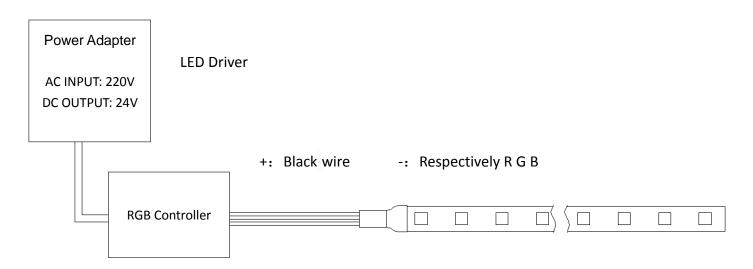
Notes: the actual packed quantity and weight might differ from the above data in other packaging ways. Thus please refer to the actual product for detailed information.

Packaging Diagram:



Stock Code: 002654





Note: Please connect the '+' and '-' of strips to those of driver output correctly.

Parts & Tools:



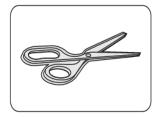


LED Strip

Self-provided Tools

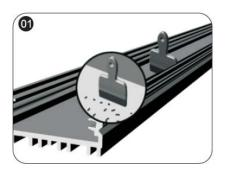


Electrical Drill & Drilling bit

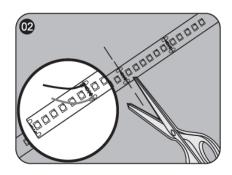


Scissors

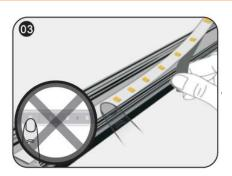
Installation Steps & Cautions:



 Make sure the mounting surface is clean before installation;



Calculate the needed length and cut off the extra length along cutting mark if necessary; if need to add wires, please weld them at the next location with printed mark




While sticking strips, peel off the release paper of the tape step by step. Don't peel off all release paper at a time to avoid getting your strip in a mess.

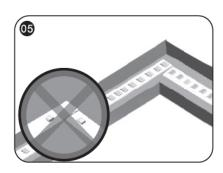
△Notes: No pressing the bead!

6/9





 Stick Mylar tape to isolate the cutting position from the bottom of profile inner slot to avoid short-circuit;

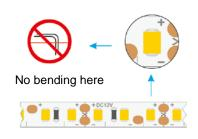


The installation at the corner is shown as the above figure.

△ Notes: No bending it into right angle; No twisting it to stick on the mounting surface.



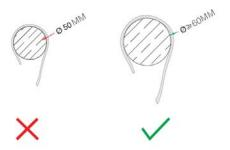
Oconnect strip wires to the output terminal of power supply, and dispose with waterproof, insulation, short-circuit and anti-corrosion protection at both the wire joints and the cut section of your strip (if any).



 No bending the strip at the position of LED



No twisting the strip



No winding an object with a diameter <5cm.

Optional Parts:

Categ	Part Name	Figure	Specifications/Description	Article Number	Color	IP Grad e	Notes
Snap-fit joints	Snap-fit joints		Snap-fit joints /23.5*4*2mm/QJ-KZ-10 (equipped with screws)	207-076	/	/	/
Townsia	Connec		10mm width, RGB, bare board LED strips/ cable-board connector /24.3*14.6*7.7mm	1CN-07-120	/	/	/
Termin al Connec tor	Connec tor	No. of Parties	10mm width, RGB, bard board LED strips/board-board connector/19.55*14.6*7.7mm	1CN-07-126	/	/	/
toi	Connec		Connector /cable-cable /25*6.7*6.65mm/1P/QJ-XC-JXD-D1	1CN-07-065	/	/	/

Stock Code: 002654



Con	Connector / cable-cable /25*10.6*6.65mm/2P/QJ-XC-JXD-H2	1CN-07-066	/	/	/
Con	Connector / cable-cable /25*12.8*6.65mm/1P/QJ-XC-JXD-T1/	1CN-07-067	/	/	/
Con	Connector / cable-cable /28.6*16.6*6.65mm/2P/QJ-XC-JXD-T2/	1CN-07-068	/	/	/
Con	Connector / cable-cable /22*9.5*6mm/2P/QJ-XC-JXD-D2/	1CN-07-069	/	/	/

Troubleshooting:

Malfunctions	Possible Causes	Solutions
	The power supply did not connect to power grid.	Power on
All LEDs don't work	No electricity due to short-circuit of external power supply.	Remove the malfunction caused by short-circuit, power on again.
	The wires of strips connect to power supply output reversely.	Check the connecting and ensure the wires are connected correctly.
Part of LEDs don't work	 Part of power supplies do not have output. Part of wires of strips have malfunction. 	Check the power supply system.
	Particular modules connected reversely.	Correct connection
	Overloaded power supply;	Replace it with higher power supply
Brightness of LEDs is weak or uneven	The power loss of power circuit is huge or the power loss of each circuit existing big difference.	Ensure working voltage of strips is within±5%V of rated voltage. 1. Shorten the length of wires between the first strip and power supply or replaced with wires with bigger diameter; 2. Ensure the cascading qty of string is less than or equal to the allowed maximum cascading qty, and each strip cascading qty is well-balanced.
	Exceed in qty of strips in series	Lessen the cascading qty for strip and ensure the qty for each electrical circuit is within the maximum cascading qty.
LEDs are blinking	Poor contacted in the joints.	Find out and tackle malfunction immediately.
LEDs are blinking	2. Failures in power supply.	Power on





Declaration:

- Olf the external flexible cable of light box is damaged, please replace it by its manufacturer or its service agent or qualified person to avoid a hazard.
- The specific installation and cautions please refer to the user manual.
- The given data in this specification is based on our standard product. There may be existed slight difference compared with actual products.
- OAll Illustrations in this specification are for reference only.
- This product is subject to change or modify without prior notice.
- ©RISHANG OPTOELECTRONICS CO., LTD reserves the right of final explanation for this specification.

<End>

Shenzhen Rishang Optoelectronics Co., Ltd (stock code: 002654)

Add: Block 2, Hongfajiateli High-Tech. Park Tangtou Ave., Shiyan, and Bao'an Shenzhen GuangDong, 518108, China.

Tell: +86-755-33258896 E-mail: info@ledlamps.com.cn

Website: www.ledlamps.com.cn

Hot line 3 400-880-2460

Email:info@ledlamps.com.cn Web:ledlamps.com.cn

Website

WeChat Account



